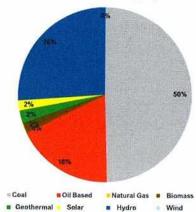
LIST OF EXISTING POWER PLANTS (GRID-CONNECTED) AS OF 31 JANUARY 2024


FUEL TYPE		MINDANAO				
	Capacity (MW)		Percent Share (%)			
	Installed	Dependable	Installed	Dependable		
Coal	2,268	2,041	49.5	51.4		
Oil Based	833	708	18.2	17.8		
Diesel	833	708	18.2	17.8		
Oil Thermal	0	0	0.0	0.0		
Gas Turbine	0	0	0.0	0.0		
Natural Gas	0	0	0.0	0.0		
Renewable Energy	1,477	1,225	32.3	30.8		
Biomass	85	34	1.9	0.9		
Biomass	85	34	1.9	0.9		
Waste to Energy (WTE)	0	0	0.0	0.0		
Geothermal	112	106	2.4	2.7		
Solar	84	52	1.8	1.3		
Behind-the-Meter (BTM)	0	0	0.0	0.0		
Ground-Mounted	84	52	1.8	1.3		
Hydro	1,196	1,033	26.1	26.0		
Impounding Hydro	747	619	16.3	15.6		
Pumped Hydro	0	0	0.0	0.0		
Run-of-River (ROR)	450	414	9.8	10.4		
Wind	0	0	0.0	0.0		
Onshore Wind	0	0	0.0	0.0		
Off-shore Wind (OSW)	0	0	0.0	0.0		
TOTAL	4,578	3,975	100.0	100.0		
Energy Storage System (ESS)	96	96	and a			
Battery ESS	47	47				
Hybrid ESS	49	49				

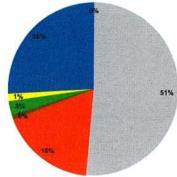
CAPACITY MIX, MW Installed and Dependable Capacity

TYPE OF CONNECTION	MINDANAO				
	Capacity (MW)		Percent Share (%)		
	Installed	Dependable	Installed	Dependable	
Grid Connected	3,763	3,290	82.2	82.8	
Embedded	815	684	17.8	17.2	
TOTAL	4,578	3,975	100.0	100.0	
Energy Storage System (ESS)	96	96	2000		
Battery ESS	47	47			
Hybrid ESS	49	49			

Mindanao Installed Capacity







Coal Cil Based Natural Gas Biomass Geothermal Solar Hydro Wind