# Highlights of the Interim Mindanao Electricity Market Public Consultations

Prepared by: Philippine Electricity Market Corporation
November 2012

### **Table of Contents**

<b>EXECUTIVE</b>	SUMMARY	iii
HIGHLIGHTS	S OF THE 1 <sup>st</sup> LEG OF THE PUBLIC CONSULTATION	4
Highlights	of the Mindanao Power Situation Presentation	4
Highlights	of the Draft Department Circular	4
Highlights	of the IMEM Presentation	5
Highlights	of the Open Forum	6
Highlights	of the Meeting with Embedded Generators	10
HIGHLIGHTS	S OF THE 2 <sup>nd</sup> LEG OF THE PUBLIC CONSULTATION	12
Highlights	of the Mindanao Power Situation Presentation	12
Highlights	of the Draft Department Circular	12
Highlights	of the IMEM Presentation	13
Highlights	of the Open Forum	13
Highlights	of the Meeting with Embedded Generators	16
ANNEX A	MINDANAO ELECTRICITY ROADMAP PRESENTATION IN CDO CITY	A-1
ANNEX B	MINDANAO ELECTRICITY ROADMAP PRESENTATION IN DAVAO CITY	B-1

### **EXECUTIVE SUMMARY**

This document provides the highlights of the public consultations on the proposed establishment of the Interim Mindanao Electricity Market (IMEM) as a measure to immediately address the power supply situation in Mindanao. Two (2) legs of public consultations were held: the first in Cagayan de Oro City last 22 October 2012 and the second in Davao City last 14 November 2012.

In both public consultations, the DOE presented the Mindanao power situation followed by the presentation of the draft Department Circular directing PEMC to implement the IMEM. Thereafter, PEMC provided the initial design of the IMEM.

To solicit the inputs of the industry participants, open forums were held at the end of both public consultations. The following were the relevant issues raised during the open forums:

- a) NPC capacity tradability
- b) Impact of the IMEM on the existing Interruptible Load Programs
- c) Duration of the operation of the IMEM
- d) Possible mechanisms to ease the registration of DUs (e.g., lower prudential requirements)
- e) Rate impact of the administration costs of the IMEM
- f) Mandatory or Voluntary participation
- g) Evaluation of transmission constraints
- h) Appropriate bid cap level design and application (i.e., per technology or absolute)
- i) Real-time imbalance correction due to forecast deviations

In addition to the public consultation on the Department Circular and market design, meetings with embedded generators were held. The discussions during the meeting mainly focused on the available capacities of the generators and loads with self-generating capacity, and existing interruptible load programs. In addition, some operational topics were discussed such as the procedure for monitoring the generation from these capacities.

### HIGHLIGHTS OF THE 1st LEG OF THE PUBLIC CONSULTATION

Date: 22 October 2012

Venue: N Hotel, Kauswagan Highway, Cagayan de Oro City

#### **PEMC Attendees:**

• Carlito C. Claudio, OIC - President / Vice President - IST

• Atty. Criselda S. Martin-Funelas, Chief of Staff / VP – Legal

### Corporate Planning and Communications Department

- Zigfred Niño C. Viray, Manager Corporate Planning
- Jonathan B. de la Viña, Senior Specialist COMD

#### Legal Department

• Atty. Caryl Miriam Y. Lopez, Manager – Market Governance and Operations Manager

### Market Assessment Group

- Chrysanthus S. Heruela, Vice President
- Karen A. Varquez, Senior Analyst Market Performance Evaluation

### **Highlights of the Mindanao Power Situation Presentation**

Presenter: Department of Energy

- Mindanao is not yet connected with the Luzon-Visayas Grid.
- Mindanao grid installed capacity is at 2,022 MW with 1,616 MW dependable capacity but with available capacity of only 1,332 MW during the 2012 peak demand as of September.
- Load center of Mindanao is in the Davao Area with 31.65% (396.25 MW) share of the peak demand as of August 2012.
- Mt. Apo Geothermal Power Plant was on Forced Outage from 28 June to 20 July and from 22 July to 11 August due to problems with their control systems.
- Agus 6 and 7 was on Forced Outage from 01 to 19 September due to a fire breakout.

#### **Highlights of the Draft Department Circular**

Presenter: Department of Energy

- The draft Department Circular is entitled "Directing the Philippine Electricity Market Corporation to Establish and Operationalize the Interim Mindanao Electricity Market as an Urgent Measure to Address the Power Supply Situation in Mindanao".
- The draft Department Circular enjoins the National Electrification Administration (NEA), National Transmission Corporation (TransCo), Power Sector Assets and Liabilities Management Corporation (PSALM), National Power Corporation (NPC), National Grid Corporation of the Philippines (NGCP), Mindanao Development Authority (MinDA), and the Electric Power Industry Participants and electricity end-users to support the PEMC in the development of the IMEM.
- The draft DC also requests the Energy Regulatory Commission (ERC) to support the regulatory requirements of the PEMC in this endeavor.

### **Highlights of the IMEM Presentation**

Presenter: Philippine Electricity Market Corporation

- The establishment of the IMEM is one of the immediate measures identified resulting from the discussions of the energy family as organized by the DOE.
- Projections indicate supply shortfalls during peak hours on all months in 2013.
- Historical data shows the high dependency of the Mindanao grid on hydroelectric generation.
- A total of 348.9 MW was identified from potential additional supply sources to the grid.
   This is comprised of 165.9 MW of embedded generation and 183 MW of loads with self-generating capacity.
- Data from NEA shows that existing contracted capacities of most electric cooperatives are not enough to cover their projected 2013 power requirements. On the other hand, Private Distribution Utilities are well contracted and have enough capacity to cover their projected 2013 power requirements.
- Considerations for the development of the IMEM design are: it should be easy to set-up
  as to address immediate power shortage issues, it should be a transparent and efficient
  venue to schedule and settle supply capacities as to attract power investment, it should
  be supported by policies, regulation, and appropriate stakeholder education and
  participation as to ensure its sustainability, and it should incorporate risk mitigation
  mechanisms as to provide consumer protection.
- Participants of the IMEM will be generators (grid, embedded, firm, and non-firm), customers with self-generating capabilities, and customers willing to be curtailed.
- Pricing in the IMEM will be based on offers that are bid-based but with a bid cap.
- Scheduling is done day-ahead for the whole 24-hours with real-time imbalance correction.
- Supply providers in the IMEM will be paid at the market clearing price.
- 2013 Supply-Demand projection with the IMEM indicate virtually no shortfall for the entire year. Expected shortfalls are still present on November 2013 due to the concurrent planned outage of the two (2) STEAG units.
- The projected effective IMEM energy for 2013 ranges from PhP 0.03/kWh to PhP 0.77/kWh depending on the contracted level of the DU.

### **Highlights of the Open Forum**

Moderator: Department of Energy

Panel Members: Department of Energy, Philippine Electricity Market Corporation

Topic	Inquiry/Comment	Remarks/Answer
2 <sup>nd</sup> Leg of Public Consultation		DOE announced that the 2nd
		leg of the public consultation
		of the Department Circular on
		the establishment and
		operationalization of the
		Interim Mindanao Electricity
		Market (IMEM) will be held in
		Davao on 14 November 2012
Mindanao Peak Supply		It was mentioned that the
William at a Cappiy		peak capacity available to the
		Mindanao grid is highly
		dependent on the elevation of
		Lake Lanao.
Hydro Allocation		It was recommended that the
Tryutu Allocation	<del></del>	transparent and equitable
		allocation of hydroelectric
		capacity be a part of the
		program to address the
		. •
		immediate power issue in
		Mindanao. With this, the effect
		of using other technologies on
		the power rates is minimized
AMPECO Supply Initiative	AMRECO commented that	on all consumers.
AMRECO Supply Initiative		The presentation will be
	the pronouncement in the	revised based on the update from AMRECO.
	IMEM presentation that their initiative did not materialize is	I IIOIII AIVIRECO.
	not accurate. Although the	
	latest bidding round failed,	
	there are ongoing	
	negotiations to still realize the	
AMRECO Comment on	project.  AMRECO also commented	
Cheap Power Issue		
Oneap Fower issue	that cheap power in Mindanao is not an issue as may be	
	interpreted from the IMEM	
	presentation. According to	
	him, the main issue is that	
	financial closure of proposed	
	power plants takes a	
	considerable amount of time,	
	if it happens at all.	
Hydro Allocation	Furthermore, AMRECO	
i iyulu Allocalloff	suggested that Electric	
	00	
	Cooperatives (EC) should	
	have higher allocation of	

Topic	Inquiry/Comment	Remarks/Answer
Madified Congretion Planning	hydroelectric capacity. The rationale behind the recommendation is that, with higher utilization of hydroelectric generation, low-income barangays will be able to afford electricity. On the other hand, the industries that use the power for business can pass on the cost of utilizing the more expensive technologies for power.	DOE: DEMO will include a
Modified Generation Planning	A presentation on a modified generation planning in Mindanao to address the current supply problems was provided by a participant. In the presentation, diesel, geothermal, and coal-fired power plants will be used as base load power plants while hydroelectric power plants will be used last. With this dispatch arrangement, the water used for hydroelectric generation will be conserved and will be available during peak demand hours.  In response to the proposal, other participants inquired on the impact as to the cost, especially if diesel will be made into a base load plant.	DOE: PEMC will include a simulation on this in the presentation in the next public con. However, the blended rates would need to be reviewed because it assumed hydro as baseload.  PEMC: Diesel is not considered as baseload, due to technical considerations. While PEMC is not promoting coal, a 400 MW baseload is necessary. Another option is to push through with the NGCP's project to install submarine cables to tap excess capacity from Luzon and Visayas
NPC Capacity	Can NPC capacity be traded in the IMEM?	Yes
Existing Voluntary Load Curtailment Arrangements	Will the contracts of loads that already have existing Voluntary Load Curtailment (VLC) contracts with their respective distribution utilities (DU) be voided upon the operationalization of the IMEM?	Department of Energy (DOE) will not mandate the cancellation of the contracts; on the contrary, the IMEM should accommodate the current contracts. Hence, harmonization of the IMEM to the VLC programs of DUs should be ensured.
Embedded Generation Monitoring	What would be the procedure for monitoring the generation of embedded generators that	Installation of new RTUs or meters is expected for the successful implementation of

Topic	Inquiry/Comment	Remarks/Answer
	have no synchronizing capability to the grid?	the IMEM. Furthermore, the availability of these meters will be a prerequisite to embedded generators to participate in the IMEM.
Interim Duration	How long will the IMEM operate?	The IMEM will operate for as long as the conditions in Mindanao are not suitable for its integration to the WESM.
Timetable	What is the timetable for the establishment of the IMEM?	PEMC: IMEM is a product of the experience in Luzon and Visayas. It is necessary firstly to establish the policy and rules and obtain regulatory approvals.
		Based on experience, it can be done in a short period of time but is highly dependent on how fast the preliminary process progresses. Implementing a full market would take longer because of its complexity. Also, established rules in the WESM may not be applicable in Mindanao.
		DOE: IMEM will evolve to what is needed in Mindanao. Trial operations, without financial settlement, will hopefully be in February – April 2013. Commercial Operations is targeted to start by May 2013.
Mechanisms for Ease of Registration	Will there be mechanisms to ease the registration of DUs and ECs in Mindanao to the IMEM (e.g., lower prudential requirements)?	Those details or mechanisms will be developed in the formulation of the Market Rules
Administration Costs	What is the rate impact of administration costs of the IMEM?	PEMC is still simulating the impact of administration costs to the participants of the IMEM.
IMEM Shortfall	What is the procedure to be followed if there is still a shortfall even with IMEM?	Customers will be required to follow the Load-to-Maintain matrix to be prepared by the System Operator (SO).

Topic	Inquiry/Comment	Remarks/Answer
Capacity Nomination Protocol		There was a discussion on the new protocol for the reporting of available system supply by the NGCP. Under the new protocol, NGCP will publish the load curtailment levels based on NPC capacities at 1300H of Day D-1. The customers will then have until 1400H to nominate capacities to TMI to address their shortfall. TMI then nominates its capacity that will be dispatch at Day D to NGCP at 1500H. At 0900H of Day D, NGCP then publishes the new load curtailment levels which already considers the available capacities of all grid generators.  It was highlighted that TMI is not centrally dispatched and is not available for everybody because its schedule is dependent to nominations by
Regulating Reserve		DUs. The System Operator requested that regulating reserve requirements be considered in the simulations as it is necessary for the reliability of the grid
2013 Projections Request	It was requested that hydroelectric contribution to the grid supply be presented in the projections so that the participants may observe the variations in hydroelectric supply.	Scenarios will be presented in the next public consultation.
2013 Projections Request	It was further requested that a worst-case scenario with the projected occurrence of the El Niño phenomenon in 2013 be presented so that the participants will also be informed of what they could expect during the summer of	Scenarios will be presented in the next public consultation.

Topic	Inquiry/Comment	Remarks/Answer
	2013.	

### **Highlights of the Meeting with Embedded Generators**

Moderator: Department of Energy

Topic	Inquiry	Remarks/Answer
Generating Capacity		Crystal Sugar mentioned that
		they have upped their supply
		to FIBECO to 10 MW from 7
		MW. Additionally, they now also have a 2 MW diesel
		generator that they could also offer to FIBECO or the grid if
		the IMEM is operationalized.
Generating Capacity		Crystal Sugar mentioned that
Generating Capacity		their supply is seasonal; that
		is, they could supply the 10-
		12 MW from October to May
		while they could only supply 2
		MW from June to September.
Generation Rate		Crystal Sugar mentioned that
Contraction		they are only charging PhP
		2.12/kWh for their production
		because they are only running
		on commercial testing mode.
		They are not contracting their
		capacity because they want to
		avail of the Feed-in Tariff and
		are currently waiting for their
		certificate of eligibility.
Generating Capacity		Del Monte remarked that their
		self-generating capability now
		is only up to 2.4 MW as 3.3
		MW has been
		decommissioned. They also
		provided that they can only
		run their 2.4 MW for a whole
		day and that they can
		synchronize their generator to
II D Europian :		the grid.
ILP Experience		Del Monte mentioned that
		they are currently under the
		ILP of CEPALCO but they do
		not agree with the rates since it only covers fuel.
		it offiny covers fuel.
		SM CDO, on the other hand,
		was happy with the rates
		since it was more than its

Topic	Inquiry	Remarks/Answer
		estimate. All other SM's are
		available to give ILP service.
Generating Capacity		SM CDO mentioned that they
		can only operate in isolated
		mode and only for 4 hours at
		maximum rating (6 MW). They
		also provided information on
		SM's other generation assets:
		7.5 MVA in SM General
		Santos, 9 MVA in SM Lanao,
		and 7.5 MVA in SM Davao.
IMEM Design	Will the bid cap be per	Those details will be
	technology or absolute?	developed along with the
		formulation of the Market
		Rules.
Uncontracted Capacity		STEAG mentioned that they
		have 10 MW uncontracted
		capacity that they could offer
		to the IMEM. SPPC then
		mentioned that they also have
		uncontracted capacity (5 MW)
		that they could offer to the
		IMEM.
Data Update		Since there were numerous
		updates on the capacities of
		potential supply providers in
		the IMEM, DOE stated that
		the participants may expect
		an e-mail from them
		requesting for data.

### HIGHLIGHTS OF THE 2<sup>nd</sup> LEG OF THE PUBLIC CONSULTATION

Date: 14 November 2012

Venue: The Apo View, J. Camus Street, Davao City

#### **PEMC Attendees:**

• Pres. Melinda L. Ocampo

• Atty. Criselda S. Martin-Funelas, Chief of Staff / VP - Legal

### Corporate Planning and Communications Department

- Robinson P. Descanzo, Vice President
- Zigfred Niño C. Viray, Manager Corporate Planning
- Clares Loren C. Jalocon, Asst. Manager COMD
- Jonathan B. de la Viña, Senior Specialist COMD

#### Legal Department

• Atty. Caryl Miriam Y. Lopez, Manager – Market Governance and Operations Manager

### Market Assessment Group

- Chrysanthus S. Heruela, Vice President
- Elaine R. de Guzman-Gonzales, Manager Market Data and Analysis
- Karen A. Varquez, Senior Analyst Market Performance Evaluation

### **Highlights of the Mindanao Power Situation Presentation**

Presenter: Department of Energy

- Mindanao grid installed capacity is at 2,022 MW with 1,616 MW dependable capacity.
- Load center of Mindanao is in the South East with 34% (432 MW) share of the peak demand as of August 2012.
- Presentation of the existing power plants in Mindanao grouped per region shows that capacities are concentrated in Region X (1,133.8 MW installed capacity).
- Power statistics from the past few days (09-12 November) shows curtailment levels in the 300 – 400 MW range.
- Mt. Apo Geothermal Power Plant was on Forced Outage from 28 June to 20 July and from 22 July to 11 August due to problems with their control systems.
- Agus 6 and 7 was on Forced Outage from 01 to 19 September due to a fire breakout.
- STEAG Coal-Fired Power Plant was on Maintenance Outage from 06 October to 04 November (Unit 1) and 29 October to 10 November (Unit 2). The overlap in the outage is for the maintenance of the common facilities of the two units.
- Updated list of power projects as of September 2012 shows a total of 588 MW of committed capacity and 527 MW of indicative capacity.
- Bubunawan HEPP was damaged by Typhoon Sendong is currently undergoing rehabilitation. Completion of the rehabilitation is targeted at December 2013.

### **Highlights of the Draft Department Circular**

Presenter: Department of Energy

- The draft Department Circular is entitled "Directing the Philippine Electricity Market Corporation to Establish and Operationalize the Interim Mindanao Electricity Market as an Urgent Measure to Address the Power Supply Situation in Mindanao".
- The draft Department Circular enjoins the National Electrification Administration (NEA), National Transmission Corporation (TransCo), Power Sector Assets and Liabilities

Management Corporation (PSALM), National Power Corporation (NPC), National Grid Corporation of the Philippines (NGCP), Mindanao Development Authority (MinDA), and the Electric Power Industry Participants and electricity end-users to support the PEMC in the development of the IMEM.

• The draft DC also requests the Energy Regulatory Commission (ERC) to support the regulatory requirements of the PEMC in this endeavor.

### **Highlights of the IMEM Presentation**

Presenter: Philippine Electricity Market Corporation

- The establishment of the IMEM is one of the immediate measures identified resulting from the discussions of the energy family as organized by the DOE.
- Projections indicate supply shortfalls during peak hours on all months in 2013.
   Furthermore, projections with El Niño indicate deficiencies on almost all peak hours of the day and also in significant number on off-peak hours during the summer months (March to May).
- Historical data shows the high dependency of the Mindanao grid on hydroelectric generation.
- A total of 348.9 MW was identified from potential additional supply sources to the grid.
   This is comprised of 165.9 MW of embedded generation and 183 MW of loads with self-generating capacity.
- Data from NEA shows that existing contracted capacities of most electric cooperatives are not enough to cover their projected 2013 power requirements. On the other hand, Private Distribution Utilities are well contracted and have enough capacity to cover their projected 2013 power requirements.
- Considerations for the development of the IMEM design are: it should be easy to set-up
  as to address immediate power shortage issues, it should be a transparent and efficient
  venue to schedule and settle supply capacities as to attract power investment, it should
  be supported by policies, regulation, and appropriate stakeholder education and
  participation as to ensure its sustainability, and it should incorporate risk mitigation
  mechanisms as to provide consumer protection.
- Participants of the IMEM will be generators (grid, embedded, firm, and non-firm), customers with self-generating capabilities, and customers willing to be curtailed.
- Pricing in the IMEM will be based on offers that are bid-based but with a bid cap.
- Scheduling is done day-ahead for the whole 24-hours with real-time imbalance correction.
- Supply providers in the IMEM will be paid at the market clearing price.
- 2013 Supply-Demand projection with the IMEM indicate virtually no shortfall for the entire year. Projections with El Niño, however, indicate that shortfalls can still be expected during the summer months especially during peak hours. Expected shortfalls are still present from both cases on November 2013 due to the concurrent planned outage of the two (2) STEAG units.
- The projected effective IMEM energy for 2013 ranges from PhP 0.004/kWh to PhP 0.897/kWh without El Niño and PhP 0.001/kWh to PhP 2.167/kWH with El Niño depending on the contracted level of the DU.

### **Highlights of the Open Forum**

Moderator: Department of Energy

Panel Members: Department of Energy, Philippine Electricity Market Corporation

Topic	Inquiry/Comments	Remarks/Answer
Participation	Will the IMEM be mandatory or voluntary?	The determination on whether participation is mandatory or voluntary is a policy decision and that the Department of Energy is yet to finalize these details.
Market Settlement	What price will the supply providers be paid at?	The initial settlement design of the IMEM is uniform pricing. Hence, dispatched suppliers will be paid at the market clearing price
Transmission Constraints	Have possibilities of constraints on the transmission system been evaluated?	The subject of transmission constraints have been discussed in the meetings prior to the public consultation and that the System Operator has assured the group that it is not expected to be a problem
Cost Recovery Mode		The Energy Regulatory Commission (ERC) remarked that the participation mode (i.e., voluntary or mandatory) would affect the cost recovery of the IMEM. ERC pointed out that recovering the cost from the gross pool would mean also charging DUs that have contracted appropriately
Bid Cap Design	SUKELCO noted the implications of the bid cap level. That is, if the bid cap is too low then suppliers with operating costs above the bid cap will be discouraged from participating in the market; on the other hand, if the bid cap is too high then suppliers with low operating costs will experience windfall profits. Subsequently, SUKELCO suggested that a regulated cost-based offer to the market may be more preferable.	One of the goals of a market is to promote competition in the industry. If the bidding prices of suppliers are regulated then there is essentially no competition. As a result, the suppliers would then be more inclined to just engage in bilateral contracts since the price would also be fixed.
Other DOE Initiatives	What are status of the other initiatives of the Department of Energy (e.g., Pulangui	Usec. Asirit proceeded to present the status of their other initiatives. Presented

Topic	Inquiry/Comments	Remarks/Answer
•	dredging) to improve the	initiatives are as follows:
	power situation in Mindanao besides the establishment of the IMEM?	<ul> <li>Close monitoring of the daily operations of the Mindanao power system and intervene as necessary;</li> <li>Maximize the dispatch of</li> </ul>
		200MW TMI power barges     Repair of the Pulangi IV     and uprating of Agus 6     Units 1 and 2     Short term measures are
		as follows:  Transfer of power barges from Visayas to Mindanao  Rehabilitation of PB104  Operate the Iligan Diesel Power Plant  Utilization of embedded generation  Creation of a one-stop
		shop  • Long term measures are as follows:  o Revisit the economic viability of the Visayas-Mindanao Interconnection Project  o Balo-i Flood Control Project  o Dredging of Pulangi IV  o Development of Mindanao Energy Plan  o Study the competitive electricity market for Mindanao
Debt of Electric Cooperatives	BUSECO remarked that the term "some electric cooperatives" is too broad as it could imply that about half of the cooperatives have outstanding debts to PSALM. BUSECO recommended that the exact number be placed to prevent any misconceptions.	Usec. Asirit cited the improved collection efficiency of LASURECO and MAGELCO

Topic	Inquiry/Comments	Remarks/Answer
Real-Time Imbalance Correction		First Gen suggested considering the instances when there is a sudden increase in cost-effective generation (e.g., hydroelectric, wind) in the formulation of the dispatch rules of the IMEM.
NPC Capacity	Will NPC/PSALM be able to offer their capacity to the market given that some of their contracts are expiring at the end of the month?	They would still contract their capacities to the DUs and would not have excess capacity that is for the market.
Reserve Market	Will the DOE consider implementing a reserve market in Mindanao?	The reserve market, which requires a separate approval from the ERC, will have to be implemented in Luzon and Visayas first.

### **Highlights of the Meeting with Embedded Generators**

Moderator: Department of Energy

Topic	Inquiry	Remarks/Answer
Interruptible Load Payment		CEPALCO was inquired on
Treatment		their treatment of the payment
		to interruptible loads.
		CEPALCO answered that
		they consider the payment to
		ILDs as generation cost.
Current ILD Compensation		The issue on the constant rate
Issue		to all ILDs was raised
		especially on the conversion
		ratio. It was mentioned that
		the current rate is based on
		0.28 L/kWH conversion ratio
		but other generator sets
		actually have a 0.30 L/kWh
		conversion ratio. CEPALCO
		remarked that there are also
		generator sets that have a
		0.25 L/kWh conversion ratio
		that are getting paid at 0.28
		L/kWh.
CEPALCO Interruptible Load		CEPALCO mentioned that
Program		they currently have 20 MW in
		their Interruptible Load
		Program (ILP). The 20 MW is
		comprised of five (5)
		customers. CEPALCO further

Topic	Inquiry	Remarks/Answer
		mentioned that it is not
		efficient to dispatch low rated
		generator as efficiency
		decreases along with the
		maximum rating of a
		generator set.
Davao Light Interruptible Load		Davao Light noted that they
Program		currently have 70 MW in their
		Interruptible Load Program.
		All of these were utilized
		during the height of load
		curtailment in Mindanao.

# ANNEX A MINDANAO ELECTRICITY ROADMAP PRESENTATION IN CDO CITY

### Mindanao Electricity Market Roadmap

Philippine Electricity Market Corporation
October 2012

Mindan ao Electricity Market

### Background

#### DOE lead the Initiative

- This Roadmap is the result of discussions among various power industry agencies organized by the Department of Energy (DOE)
- PEMC, NGCP, NPC, PSALM, NEA, TRANSCO
- Several meetings were held in the past months to discuss past, current and forecasted Mindanao power situation

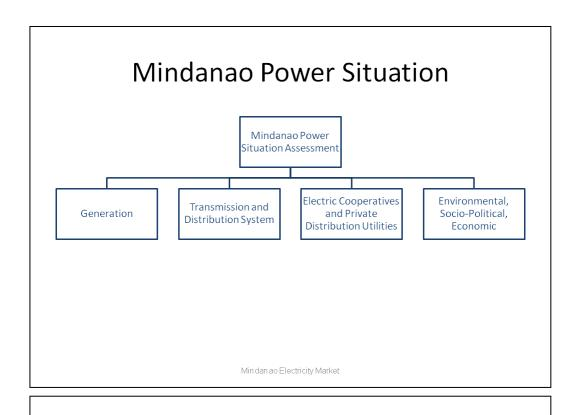
#### Discussion of Facts

 It was evident that Mindanao needs an immediate measure to address the worsening power shortage thru efficient and transparent utilization of existing means and resources

#### Way Forward

• Collective efforts gearing towards attracting new power investments thru engagement active participation of all stakeholders is key in achieving a sustainable energy security program for Mindanao

Min dan ao Electricity Market



### Mindanao Situation


### **Generation Capacity**

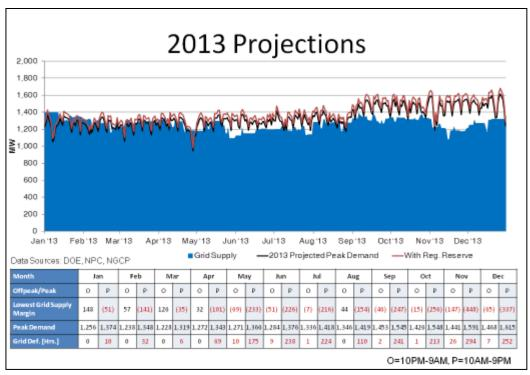
- Insufficient generation and reserve capacity during peak demand periods
- Aging and deteriorating power plants
- No incentive for embedded generation facilities and voluntary load participants
- Government is not allowed to enter into new power supply obligation under EPIRA
- Some private sector initiatives to address supply problem did not materialize (e.g. AMRECO's bid to solicit 300 MW baseload power requirement)
- Last major private sector initiated supply project was the 232 MW STEAG coal plant last 2006

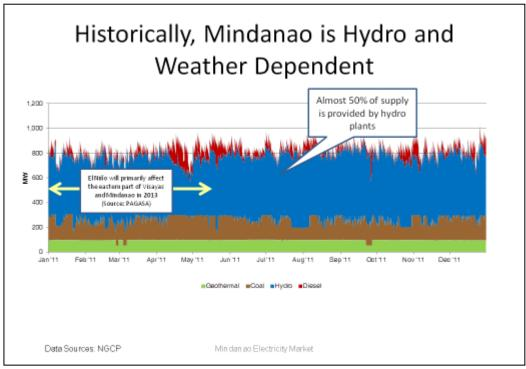
Mindan ao Electricity Market

### Main Grid Generators

Technology	Facility Name	Dependable Capacity (MW)	Installed Capacity (MW)
	Agus1	52	80
	Agus 2	135	180
	Agus 4	156	158
Lhudro alo strio	Agus 5	55	55
Hydroelectric	Agus 6	155	200
	Agus 7	27	54
	Pulangui 4	200	255
	TOTAL HYDRO	780 (53%)	982 (57%)
	Power Barge 104	16	32
	SPPC	50	59
Diesel	WMPC	100	113
	TMI Power Barges	200	200
	TOTAL DIESEL	366 (25%)	404 (23%)
Geothermal	Mount Apo Geo	102 (7%)	109 (6%)
Coal	Mindanao Coal	210 (14%)	232 (13%)
	TOTAL MINDANAO GRID	1,458 (100%)	1,727 (100%)







# Potential Additional Supply Sources

Distribution Utility	Facility	Dependable Capacity (MW)	Fuel Type
	MINERGY1 &2	45	Diesel
	FGBPC	1.6	Hydro
CEPALCO	BUBUNAWAN	4.9	Hydro
	SOLAR PV	1	Solar
	CABULIG	8	Hydro
	SIBULAN	36	Hydro
DLPC	TALOMO	4.5	Hydro
	BAJADA DPP	48	Diesel
CLPC	COTABATO LIGHT	9.9	Diesel
FIBECO	Crystal Sugar	7	Biomass
	Total Embedded	165.9	
Various	Self-Generating Facilities within DU	183	ILD
	TOTAL	348.9	

\*Majority of these supplies are already contracted and the system cannot access them despite being available

Min dan ao Electricity Market

Source: DOE, PSALM

# Potential Voluntary Load Participants

No.	Company Name	Installed Capacity (MW)
1	DOLE Philippines, Inc.	12.6
2	Philippine Sinter Corporation	7.5
3	Asia Brewery Inc. (Cagayan De Oro)	7.0
4	SM City-Cagayan de Oro	6.0
5	SM City-Davao	6.0
6	LTS Malls, Inc./ NCCC Mall - Davao	5.9
7	7 Del Monte Phils., Inc.	
8	Coca-Cola Bottlers, Inc. – CCBPI – NMD (Davao)	5.5
9	Fit Mart Mall, Inc.	5.3
10	10 Philippine International Development, Inc. (PHIDCO)	
11 to 1,121	Various	116.7
	TOTAL	183.0

Source: PSALN

### Mindanao Situation

#### Transmission and Distribution System

- Isolated from the Luzon-Visayas Transmission Grid
- Some aging equipment and facilities for both transmission and distribution system
- Difficulty in securing Right of Way for line repair and projects

### Distribution Utilities/Electric Cooperatives

- Creditworthiness of off-takers
  - Total debt of PhP8,847,936,357.28 of some Mindanao Electric Cooperatives from NPC as of June 2012
- Challenging imposition of disconnection procedure to defaulting distribution utility
- Medium-term power supply contracts of ECs are not enough to cover actual needs

Min dan ao Electricity Market

## **Electric Cooperatives**

Dogian	EC	2013 Projected	2012 Peak Contracted Cap. (MW)			
Region		Peak Load (MW)	NPC/PSALM	TMI	Embedded	TOTAL
	ZAMCELCO	106.3	75.0	18.0		93.0
IV	ZAMSURECO I	38.4	21.4	5.0		26.4
IX	ZAMSURECO II	24.2	12.8	4.0		16.8
	ZANECO	36.5	27.1	9.0		36.1
	MOELCH	9.4	6.3	2.0		8.3
	MOELCHI	27.6	16.3	3.0		19.3
	MORESCO I	27.8	24.0			24.0
x	MORESCO II	23.9	13.5		9.4	22.9
^	FIBECO	29.9	23.8		10.0	33.8
	BUSECO	26.7	14.9	5.0		19.9
	CAMELCO	3.9	2.7	1.0		3.7
	LANECO	14.4	8.2		3.0	11.2
	DANECO	87.0	50.7	15.0	13.0	78.7
ΧI	DASURECO	35.9	27.1	12.0		39.1
	DORECO	21.1	10.2	8.0		18.2

Source: PSALM, NEA

# **Electric Cooperatives**

Region	EC	2013 Projected	2012 Peak Contracted Cap. (MW)			
	EC	Peak Load (MW)	NPC/PSALM	TMI	Embedded	TOTAL
	COTELCO	41.8	28.0	8.0		36.0
XII	SOCOTECO I	40.6	33.6	4.0		37.6
ΛII	SOCOTECO II	123.9	79.3	30.0		109.3
	SUKELCO	24.0	17.1	5.0		22.1
ARMM	LASURECO	31.0	25.8			25.8
AKIVIIVI	MAGELCO	19.1	6.7			6.7
	ANECO	52.2	39.9	15.0		54.9
	ASELCO	27.3	11.6	8.0		19.6
CARAGA	SIARELCO	2.9	3.0			3.0
CARAGA	SURNECO	34.2	18.9	8.0		26.9
	SURSECO I	10.0	6.3	2.0		9.3
	SURSECO II	16.8	7.5	5.0		12.5
	TOTAL	936.8	611.7	167.0	35.4	814.1

Existing contracted Capacities of EC are not enough to cover future needs

Source: PSALM, NEA

### Private DU

Туре	Customer	2013 Projected	2012 Peak Contracted Cap. (MW)			
		Peak Load (MW)	NPC/PSALM	ТМІ	Embedded	TOTAL
Private DU	CEPALCO	155.6	133.0		52.5	185.5
	ILPI	43.5	33.3			33.3
	DLPC	358.6	269.8	30.0	88.5	388.3
	COLIGHT	28.6	25.0		9.9	34.9
	TOTAL	586.3	461.1	30.0	150.9	642.0

\*Private DU are better contracted than ECs

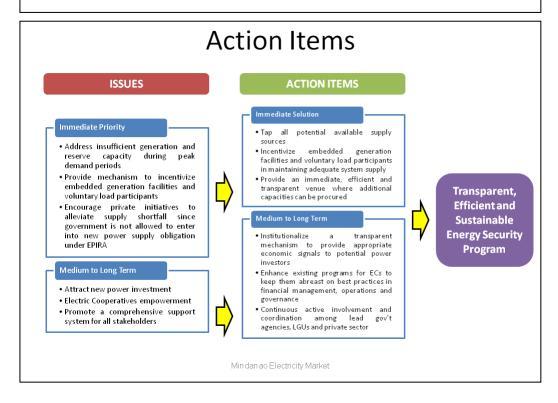
Min dan ao Electricity Market

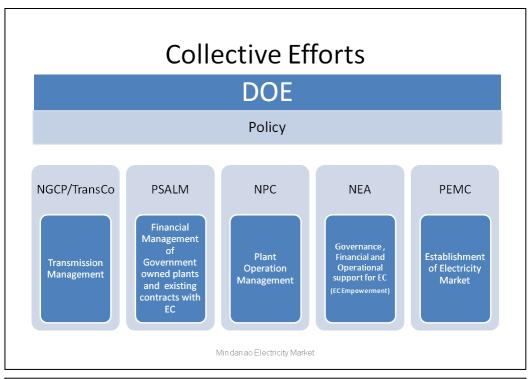
### Mindanao Situation

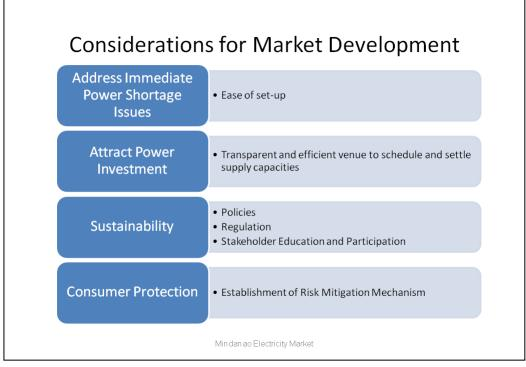
### Environmental, Economic, Social and Political

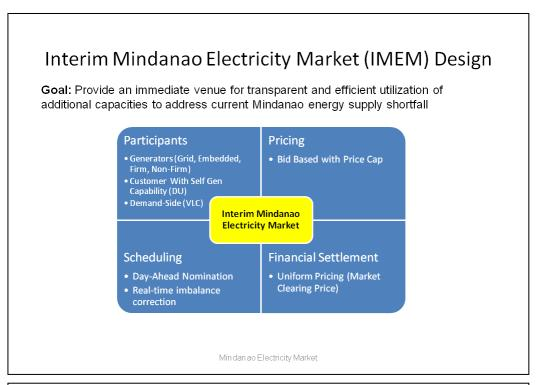
- Generation supply adequacy is highly dependent on weather (i.e., Hydro-based plants)
- Rotating blackouts affects local business operation
- Mindanao electricity consumers currently avails a low generation charge: 2.94-3.30 PhP/KWh
- On-going discussion on the treatment for the Agus-Pulangui hydro power plants
- · Peace and order situation

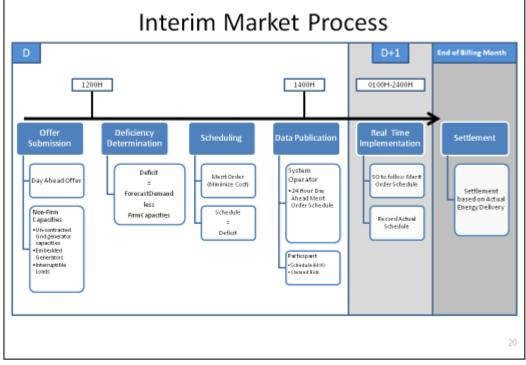
Min dan ao Electricity Market

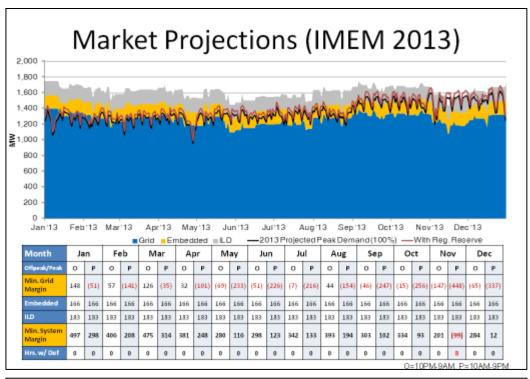


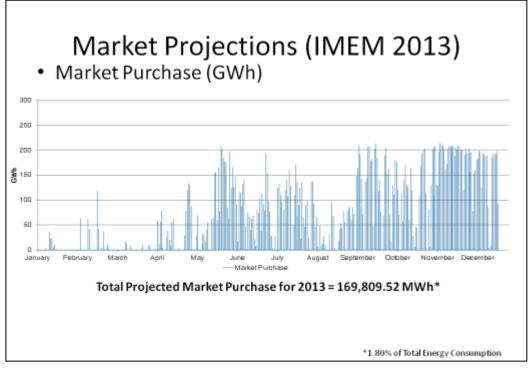


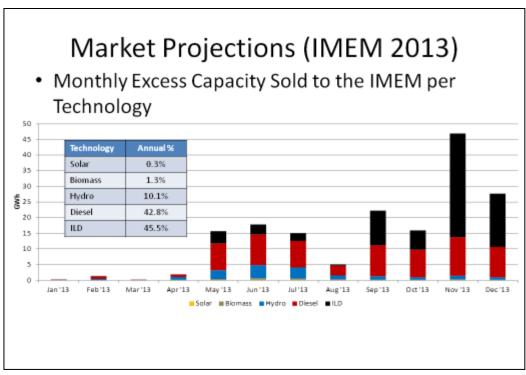


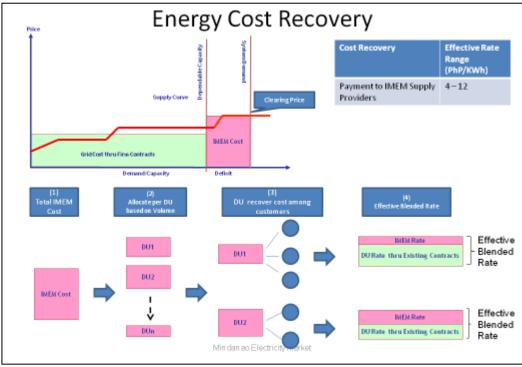








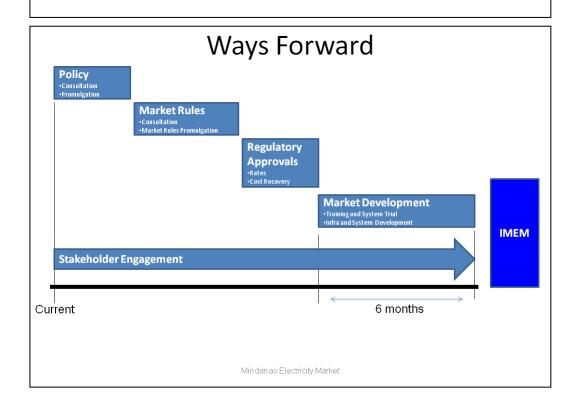




# Market Projections: Energy Cost Recovery (IMEM 2013)

• Effective Market Rate Projection

Parameter	Estimated IMEM Rate (2013)			
Recoverable to:	IMEM Participants System-Wide (Gross Level)			
IMEM Total Energy Cost	PhP 1,941.509 M			
Recoverable Consumption	169.810 GWh 9,456.239 GWh			
Effective IMEM Energy Rate (PhP/KWh)	(Wh) 0.03 – 0.77 0.205			





# ANNEX B MINDANAO ELECTRICITY ROADMAP PRESENTATION IN DAVAO CITY

### Mindanao Electricity Market Roadmap

Philippine Electricity Market Corporation

November 2012

Mindan ao Electricity Market

### Background

#### DOE lead the Initiative

- This Roadmap is the result of discussions among various power industry agencies organized by the Department of Energy (DOE)
- PEMC, NGCP, NPC, PSALM, NEA, TRANSCO
- Several meetings were held in the past months to discuss past, current and forecasted Mindanao power situation

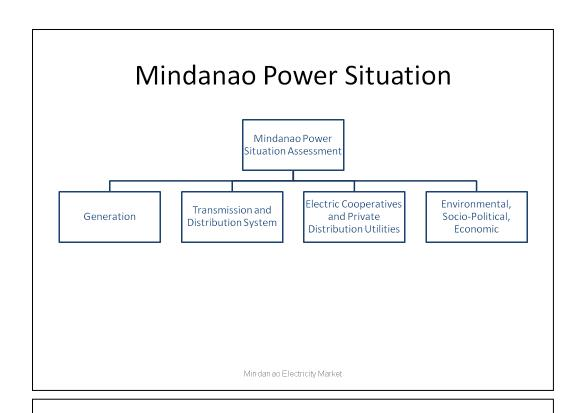
#### Discussion of Facts

• It is evident that Mindanao needs an immediate measure to address the worsening power shortage thru efficient and transparent utilization of existing means and resources

#### Way Forward

 Attract new power investments thru active participation and collective efforts of all stakeholders in achieving a sustainable energy security program for Mindanao

Mindanao Electricity Market



### Mindanao Situation

### **Generation Capacity**

- Insufficient generation and reserve capacity during peak demand periods
- Aging and unreliable power plants
- No incentive for embedded generation facilities and voluntary load participants
- Government is not allowed to enter into new power supply obligation under EPIRA
- Some private sector initiatives may not be able to address immediate supply problem once they materialize (e.g., AMRECO's bid to solicit 300 MW baseload power requirement)
- Last major private sector initiated supply project was the 232 MW STEAG coal plant last 2006

Mindan ao Electricity Market

### Main Grid Generators

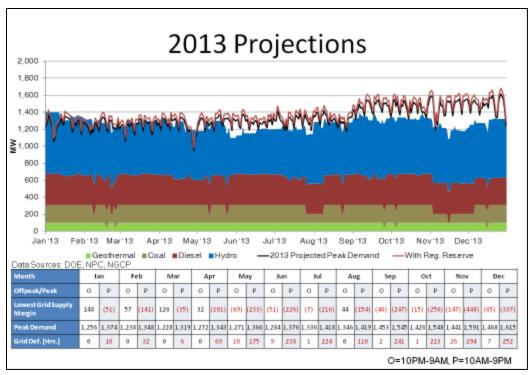
Technology	Facility Name	Dependable Capacity (MW)	Installed Capacity (MW)
	Agus 1	52	80
	Agus 2	135	180
	Agus 4	156	158
Hydroelectric	Agus 5	55	55
nyar belecuric	Agus 6	155	200
	Agus 7	27	54
	Pulangui 4	200	255
	TOTAL HYDRO	780 (53%)	982 (57%)
	Power Barge 104	16	32
	SPPC	50	59
Diesel	WMPC	100	113
	TMI Power Barges	200	200
	TOTAL DIESEL	366 (25%)	404 (23%)
Geothermal	Mount Apo Geo	102 (7%)	109 (6%)
Coal	Mindanao Coal	210 (14%)	232 (13%)
	TOTAL MINDANAO GRID	1,458 (100%)	1,727 (100%)

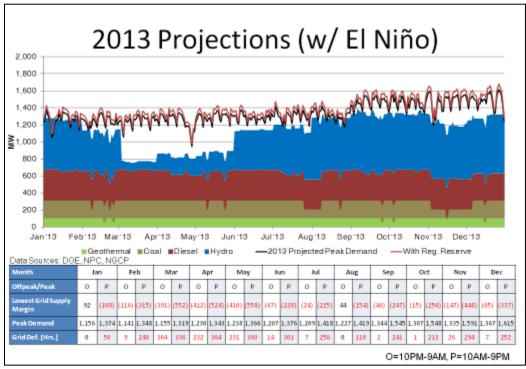
Data Source: DOE as of April 2012

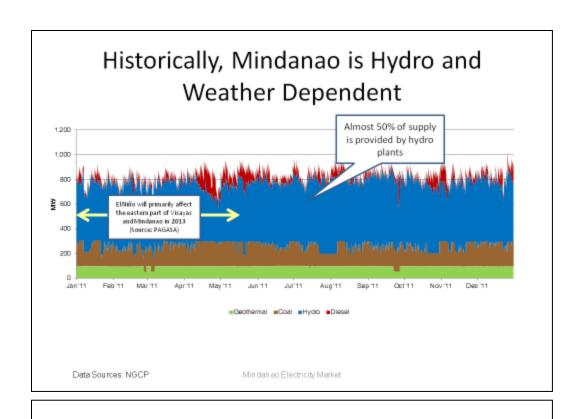


Earliest major private sector initiated supply project to come on-stream only in late 2014









## **Potential Additional Supply Sources**

Distribution Utility	Facility	2012 Dependable Capacity (MW)	Fuel Type
	MINERGY1 &2	45	Diesel
	FGBPC	1.6	Hydro
CEPALCO	BUBUNAWAN	4.9	Hydro
	SOLAR PV	1	Solar
	CABULIG	8	Hydro
	SIBULAN	36	Hydro
DLPC	TALOMO	4.5	Hydro
	BAJADA DPP	48	Diesel
CLPC	COTABATO LIGHT	9.9	Diesel
FIBECO	Crystal Sugar	7	Biomass
	Total Embedded	165.9	
Various	Self-Generating Facilities within DU	183	ILD
	TOTAL	348.9	

\*Majority of these supplies are already contracted and the system cannot access them despite being available

Source: DOE, PSALM

Min dan ao Electricity Market

# Potential Voluntary Load Curtailment Participants

No.	Company Name	Self-Generating Capacity (MW)
1	DOLE Philippines, Inc.	12.6
2	Philippine Sinter Corporation	7.5
3	Asia Brewery Inc. (Cagayan De Oro)	7.0
4	SM City-Cagayan de Oro	6.0
5	SM City-Davao	6.0
6	LTS Malls, Inc./ NCCC Mall - Davao	5.9
7	Del Monte Phils., Inc.	5.7
8	Coca-Cola Bottlers, Inc. – CCBPI – NMD (Davao)	5.5
9	Fit Mart Mall, Inc.	5.3
10	10 Philippine International Development, Inc. (PHIDCO)	
11 to 1,121	Various	116.7
	TOTAL	183.0

Source: PSALM

## Mindanao Situation

#### Transmission and Distribution System

- Isolated from the Luzon-Visayas Transmission Grid
- Some aging equipment and facilities for both transmission and distribution systems
- Difficulty in securing Right of Way for line repair and projects

#### Distribution Utilities/Electric Cooperatives

- Creditworthiness of off-takers
  - Total debt of **PhP8,847,936,357.28** of some Mindanao Electric Cooperatives from NPC as of June 2012
- Challenging imposition of disconnection procedure to defaulting distribution utility
- Medium-term power supply contracts of ECs are not enough to cover actual needs

Mindan ao Electricity Market

# **Electric Cooperatives**

Region	EC	2013 Projected Peak Load (MW)	2012 Peak Contracted Cap. (MW)			
			NPC/PSALM	TMI	Embedded	TOTAL
IX	ZAMCELCO	106.3	75.0	18.0		93.0
	ZAMSURECO I	38.4	21.4	5.0		26.4
	ZAMSURECO II	24.2	12.8	4.0		16.8
	ZANECO	36.5	27.1	9.0		36.1
	MOELCH	9.4	6.3	2.0		8.3
	MOELCHI	27.6	16.3	3.0		19.3
	MORESCO I	27.8	24.0			24.0
х	MORESCO II	23.9	13.5		9.4	22.9
^	FIBECO	29.9	23.8		10.0	33.8
	BUSECO	26.7	14.9	5.0		19.9
	CAMELCO	3.9	2.7	1.0		3.7
	LANECO	14.4	8.2		3.0	11.2
ΧI	DANECO	87.0	50.7	15.0	13.0	78.7
	DASURECO	35.9	27.1	12.0		39.1
	DORECO	21.1	10.2	8.0		18.2

Source: PSALM, NEA

# **Electric Cooperatives**

Region	EC	2013 Projected Peak Load (MW)	2012 Peak Contracted Cap. (MW)			
			NPC/PSALM	TMI	Embedded	TOTAL
XII	COTELCO	41.8	28.0	8.0		36.0
	SOCOTECO I	40.6	33.6	4.0		37.6
	SOCOTECO II	123.9	79.3	30.0		109.3
	SUKELCO	24.0	17.1	5.0		22.1
	LASURECO	31.0	25.8			25.8
ARMM	MAGELCO	19.1	6.7			6.7
CARAGA	ANECO	52.2	39.9	15.0		54.9
	ASELCO	27.3	11.6	8.0		19.6
	SIARELCO	2.9	3.0			3.0
	SURNECO	34.2	18.9	8.0		26.9
	SURSECO I	10.0	6.3	2.0		9.3
	SURSECO II	16.8	7.5	5.0		12.5
	TOTAL	936.8	611.7	167.0	35.4	814.1

Existing contracted Capacities of EC are not enough to cover future needs

Source: PSALM, NEA

### Private DU

Туре	Customer	2013 Projected Peak Load (MW)	2012 Peak Contracted Cap. (MW)				
			NPC/PSALM	TMI	Embedded	TOTAL	
Private DU	CEPALCO	155.6	133.0		52.5	185.5	
	ILPI	43.5	33.3	-	-	33.3	
	DLPC	358.6	269.8	30.0	88.5	388.3	
	COLIGHT	28.6	25.0	-	9.9	34.9	
	TOTAL	586.3	461.1	30.0	150.9	642.0	

\*Private DUs are better contracted than ECs

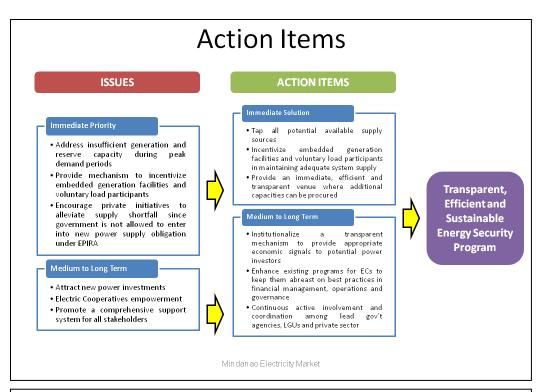
Min dan ao Electricity Market

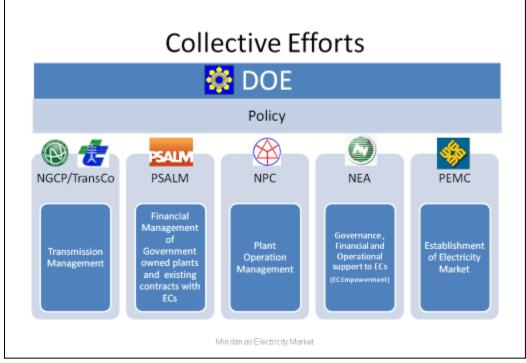
### Mindanao Situation

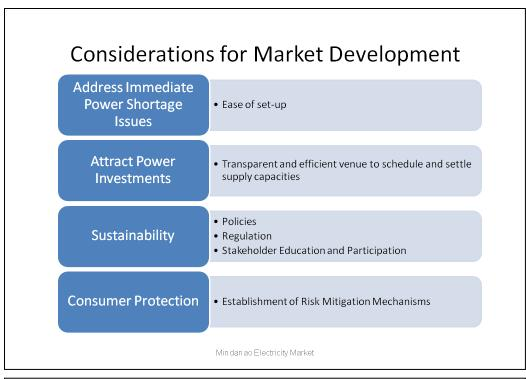
#### Environmental, Economic, Social and Political

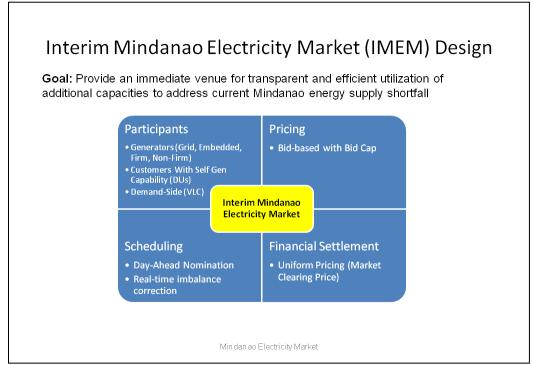
- Generation supply adequacy is highly dependent on weather (i.e., Hydro-based plants)
- Mindanao electricity consumers currently avail of a low generation charge: 2.94-3.30 PhP/KWh hence shortage in cheap supply may result to increase in prices
- Rotating blackouts affect local business operation
- On-going discussion on the treatment for the Agus-Pulangui hydro power plants
- Peace and order situation

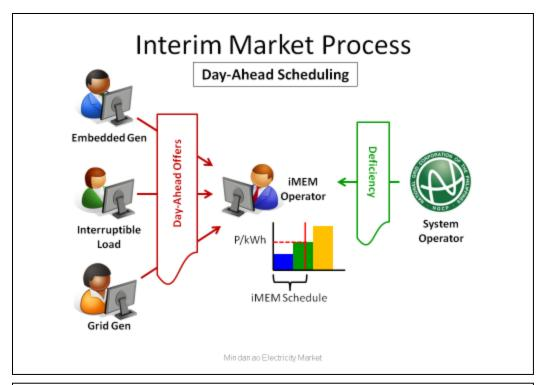
Min dan ao Electricity Market

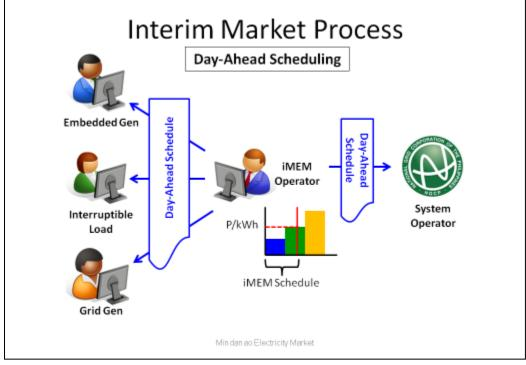


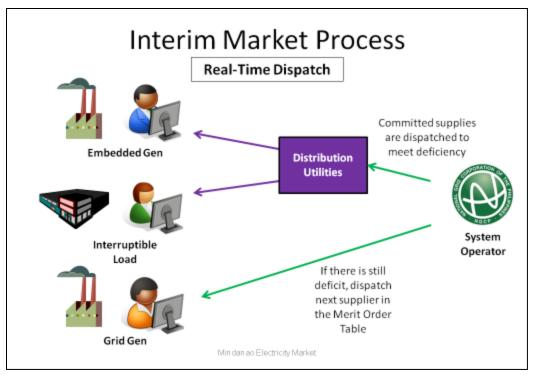


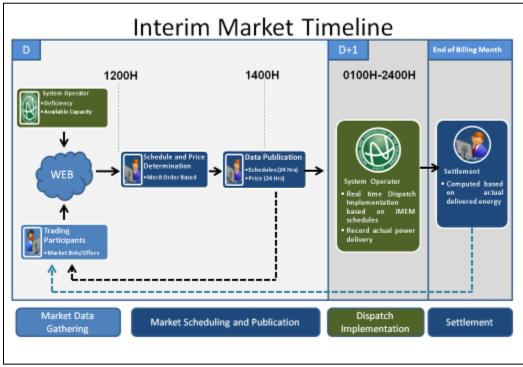


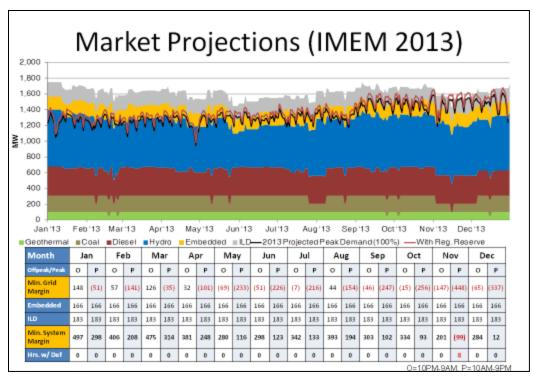


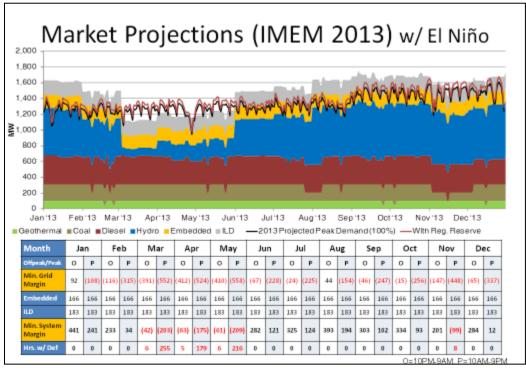


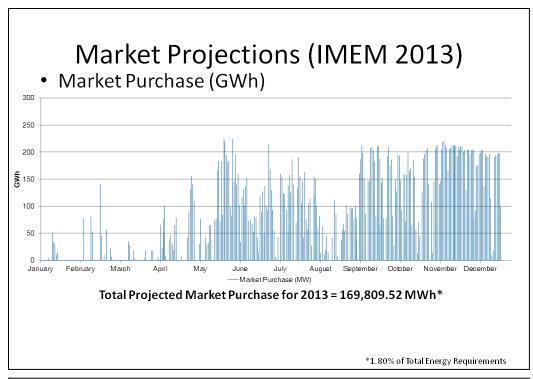


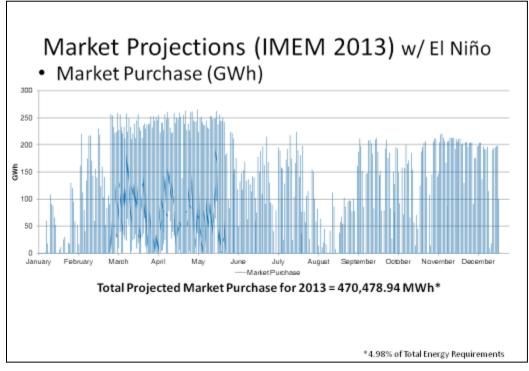


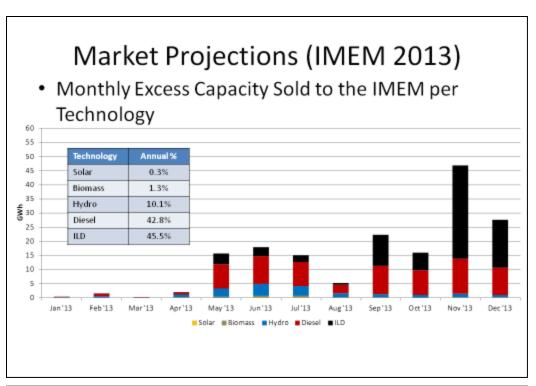


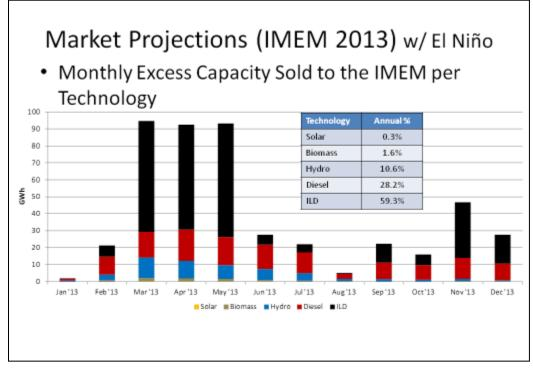


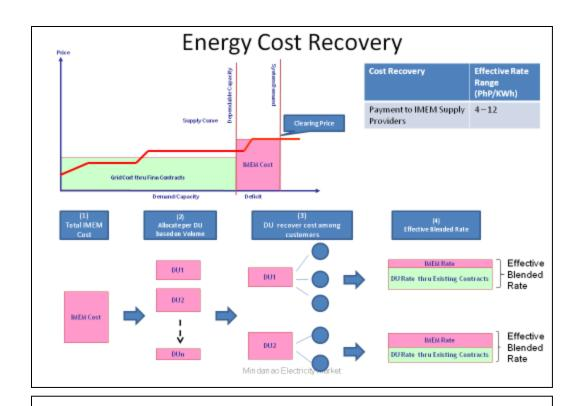












# Market Projections: Energy Cost Recovery (IMEM 2013)

#### Without El Nino

Parameter	Estimated IMEM Rate (2013)		
Recoverable to:	IMEM Participants System-Wide (Gross Level)		
IMEM Total Energy Cost	PhP 1,941.51 M		
Recoverable Consumption	169.810 GWh	9,379.229 GWh	
Effective IMEM Energy Rate (PhP/KWh)	0.004 - 0.897	0.207	

#### • With El Nino

Parameter	Estimated IMEM Rate (2013)		
Recoverable to:	IMEM Participants	System-Wide (Gross Level)	
IMEM Total Energy Cost	PhP 6,850.33 M		
Recoverable Consumption	593.348 GWh	9,463.598 GWh	
Effective IMEM Energy Rate (PhP/KWh)	0.001 - 2.167	0.724	

